







BOLD. CAPABLE. PRECISELY CRAFTED.



YEAR TO DATE THROUGH SEPTEMBER

GMC 2020 CYTD

RETAIL SHARE

UP +0.3%

VS. 2019 CYTD

HIGHEST ATPs ON RECORD (CYTD)

WITH SEPT ATPs HITTING RECORD HIGH

GMC ATP

33% HIGHER

THAN INDUSTRY
AVERAGE
AT \$46,562 +6.2%

DENALI OR AT4 ARE 40%

OF ALL GMC UNITS SOLD

SIERRA LD & HD ARE

THE FASTEST TURNING TRUCKS

IN THEIR SEGMENTS

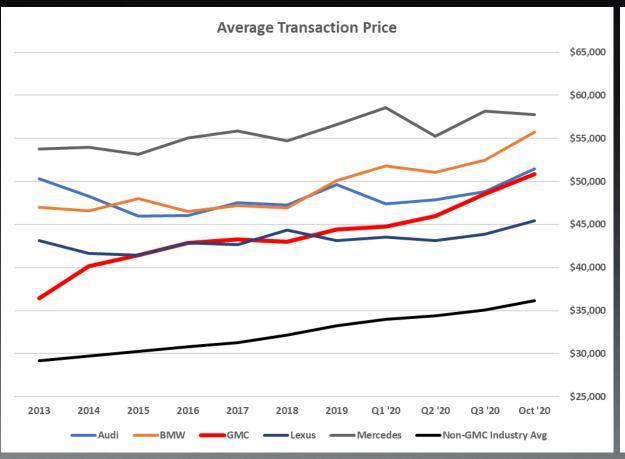
NEW YUKON ATP

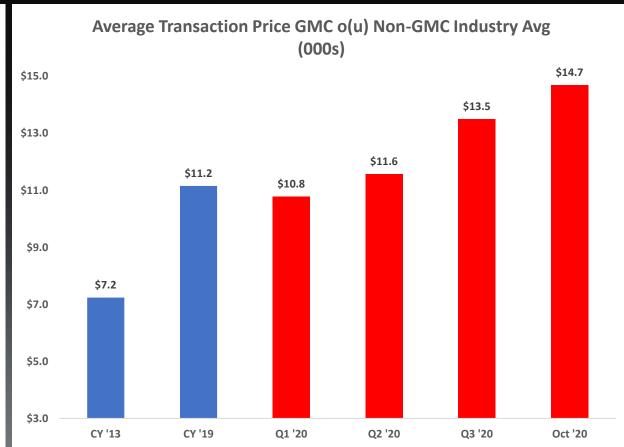
22% HIGHER

THAN SEGMENT AVG AT \$74,163



GMC ATPS INLINE WITH MAJOR LUX MAKES







Source: JD Power PIN



THE STRENGTH OF DENALI

28% GMCs SOLD ARE DENALI

MORE THAN ONE OUT OF EVERY FOUR GMCs SOLD IS A DENALI

UP FROM 20% IN 2014

ATP INDUSTRY RANK

DENALIATP

\$58,659

HIGHER THAN BMW, MERCEDES, AUDI & JAGUAR











AT4 CONTINUES TO BE THE FASTEST TURNING TRIM
IN GMC PORTFOLIO

AT4 IS BRINGING IN NEW CUSTOMERS

BEST CONQUESTING TRIM

FOR SIERRA HD

AT4 ATP **\$54,872** HIGHER THAN BMW, AUDI & JAGUAR

FULL LINEUP ROLLOUT CONTINUES

WITH FIRST-EVER YUKON AT4 AND CANYON AT4







Highest ATP in the segment (\$48,533)

Fastest Growing and Turning in segment

Segment Share up +0.8 ppt at 11.8%



2020 SIERRA HD HIGHLIGHTS

YEAR TO DATE THROUGH SEPTEMBE

Fastest Growing Truck in the Segment

Highest ATP in the HD Segment at \$66K, +\$6,836 over the HD Segment Average

14.1% Segment Share, +2.5ppts CYTD

Strong Next-Gen Trim Mix (72% Denali and AT4)







2021 YUKON HIGHLIGHTS

YEAR TO DATE THROUGH SEPTEMBER

SALES

9.3K Sales 63% of sales were Denali

ATP	
YUKON	YUKON XL
\$73,547 (AII)	\$77,440 (AII)
\$78,742 (Denali)	\$82,251 (Denali)
+22%	+19%
(\$13,446) vs. Segment Avg*	(\$11,758) vs. 20MY*

^{*} Yukon & XL Combined Source: NAEZQ (Sales, Days Supply) thru Final Sept; DDM (Days to Turn, Orders Taken) as of DOSP ending 9/29; PIN, Share and ATP thru Final Sept





1.3 BILLION+ **IMPRESSIONS DELIVERED***

MOST WATCHED AUTO REVEAL EVER

370M VIEWS - 2X SUPER BOWL* | BEAT CYBERTRUCK & FORD BRONCO + F-150 + MACH-E

HIGHEST SITE TRAFFIC IN GM HISTORY

A MONTH OF GMC TRAFFIC IN 3 DAYS

SOLD OUT OF EDITION 1 IN 10 MINUTES

#1 Google DAILY SEARCH TREND

TOP 10 TRENDING 🔰







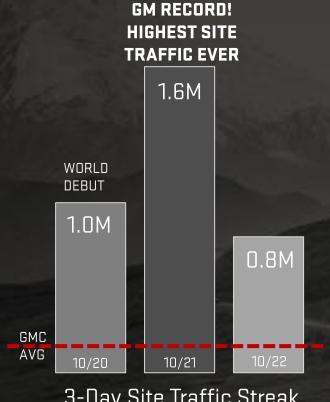
BEST SOCIAL PERFORMANCE IN GMC HISTORY

highest organic video views, click volume and impressions 🔰 📵 You Tibe










3-Day Site Traffic Streak

DAILY SITE VISITS

SUSTAINED HIGH TRAFFIC

ABOVE GMC NORM



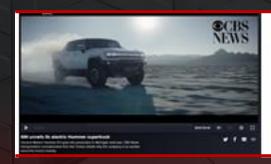
North America

MEDIA CAUGHT ON TO THE BUZZ

2,486 ARTICLES PUBLISHED

32.2M ESTIMATED EARNED REACH

1,682 BROADCAST STORIES SINCE 10/20
37.3M POTENTIAL VIEWERSHIP







Jim Cramer: I Just Made a U-Turn on GM

Sometimes you've gotta hit the brakes on hating certain stocks. That's what I did after looking under the hood of General Motors.



Thw

2022 GMC Hummer EV b****-slaps Tesla's Cybertruck with 1,000 HP The Hummer is making a comeback – and this time, it's all-electric

It's as big and brash as ever, and it's everything we don't need, but I still love it

Dow Jones 28,363.66 +0.54%



GM 37.41 +4.58%

GM SHARES CLOSE AT
NEW YEAR-TO-DATE HIGH
FOLLOWING HUMMER EV DEBUT





HUMMER EV CAUGHT THE WORLD'S ATTENTION

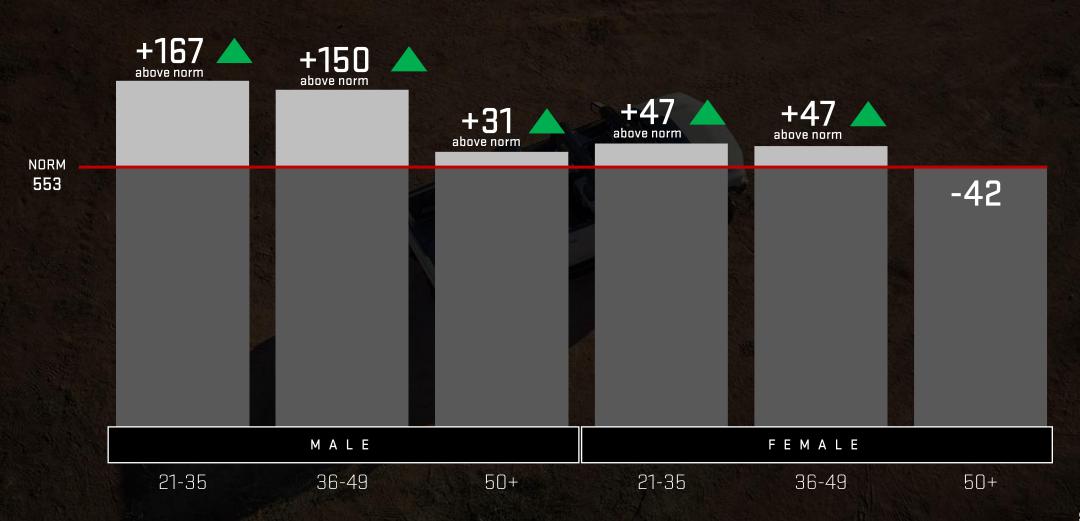
3M+ ESTIMATED EARNED REACH

3K+ STORIES PUBLISHED WORLDWIDE (Excluding NA)

China - ~1.5K stories GMI = ~1.5K stories

- South America 294 media stories across countries
- Europe 544 media stories across countries
- Russia 55 media stories
- South Korea 90 media stories
- Australia/ New Zealand 9 stories
- Middle East 262 stories
- Japan 70 stories
- The Philippines 6 stories

CONNECTING WELL WITH ALL AUDIENCES



WHAT'S NEXT

The HUMMER EV is continuing its validation tests. Next month it will head up north to run through the team's grueling winter testing process.

We will document the journey and share updates in the coming weeks and months.

The HUMMER EV's speed to market was enabled by extensive virtual testing, which will be a hallmark of GM programs moving forward.





WE ARE PROFESSIONAL GRADE